

MBX ALARM CONROLLER INSTRUCTIONS

Fig. 1 Features



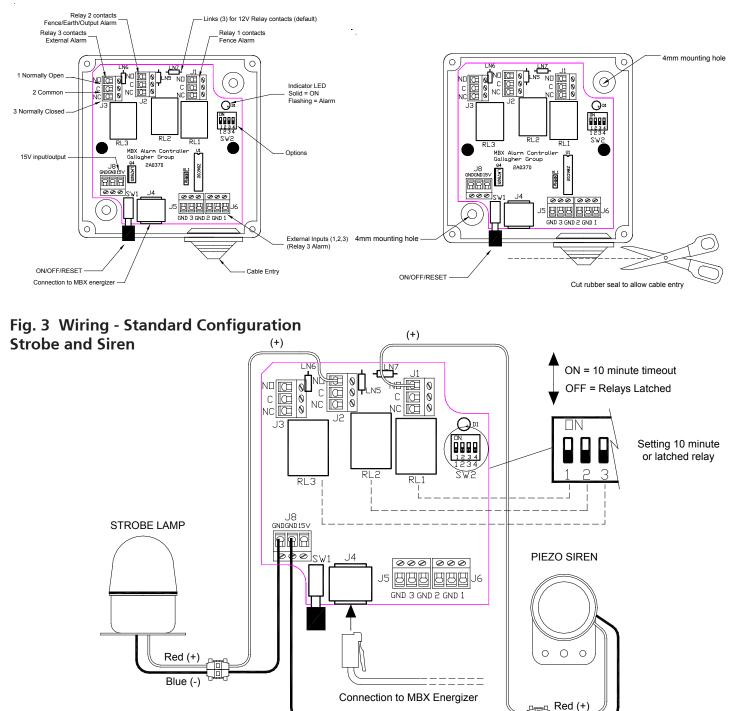
Black (-)

15 VDC nominal (from MBX)

20mA

170mA

30mA/Relay 100mA



Specifications:

Operating Voltage : Supply Current (typical) :

External DC supply Relay Contact Ratings: Relay configuration: Alarm Timeout: External Inputs: 0.75A max. (protective device in MBX) 10A un-fused Powered (default) or Dry Contacts Latched or 10 minutes (fixed) Three - normally open or normally closed (selectable)

Standby

Relay

Strobe 120dB Siren

Fig. 4 Wiring - Connecting External Inputs

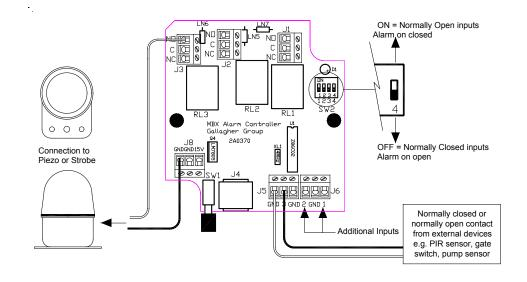
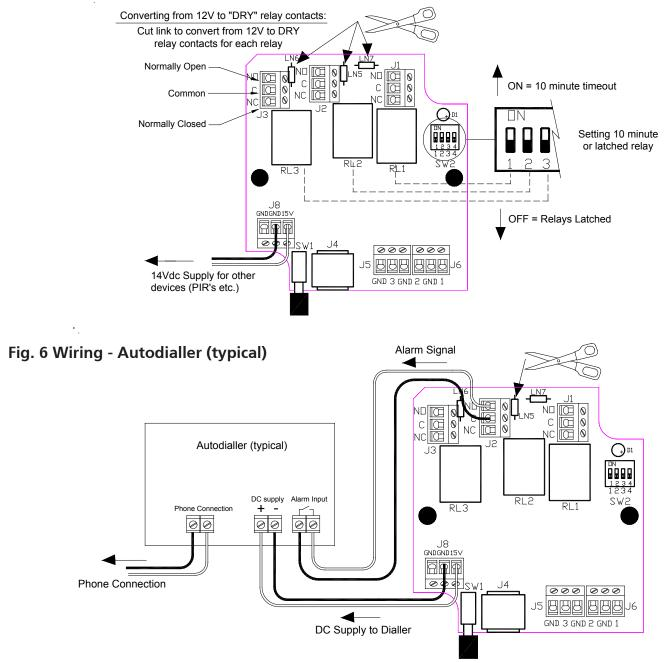


Fig. 5 Wiring - Other options



GALLAGHER ANIMAL MANAGEMENT SYSTEMS, PRIVATE BAG 3026, HAMILTON, NEW ZEALAND www.gallagherams.com